### Census Dashboard for the parish of Sulhamstead Abbots & Bannister w Ufton Nervet in the Deanery of BRADFIELD

# Population of parish and deanery 2011, 2018 and 2021

 Parish
 Deanery

 2011
 1,962
 110456

 2018
 1,971
 116327


 2021
 2215
 117,603

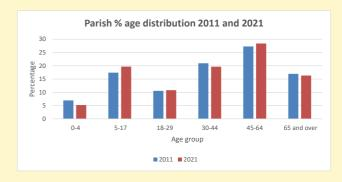
#### **Parish Population Deanery Population** 2500 140000 120000 2000 100000 1500 80000 60000 40000 500 20000 2018 2011 2018 2011

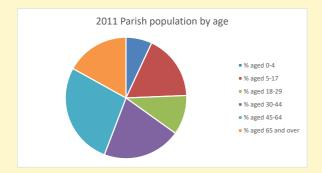
#### Parish population, Census and deprivation summary

Deprivation Rank 2021 8,420

(1=most deprived parish in the Church of England, 12,307=least deprived)







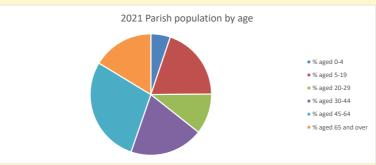
Parish code: 270359

Number of churches in parish (2022): I

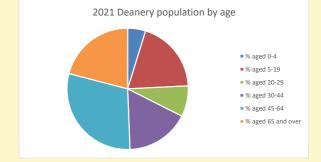
For more detailed census & deprivation info: see http://arcg.is/1RaS4CS

https://www.churchofengland.org/researchandstats and http://www2.cuf.org.uk/poverty-england/poverty-map

Produced by Diocese of Oxford April 2024



NB different age groups: 5-17 in 2011, 5-19 in 2021



Census data: taken from the 2011 and 2021 national Census and the 2018 population update.

Deprivation statistics: IMD taken from the English Indices of Deprivation, published

Deprivation statistics: IND taken from the English Indices of Deprivation, published

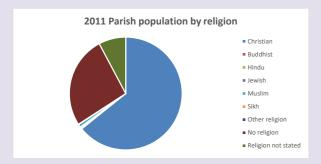
by the Ministry of Housing, Communities & Local Government, Sept 2019.

The above statistics have been mapped onto parish boundaries so are approximations.

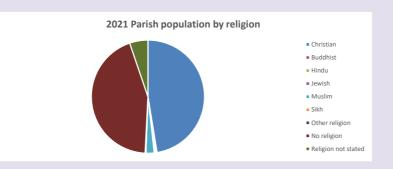
For more information, see:

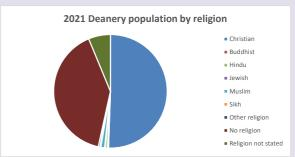
https://www.churchofengland.org/researchandstats

## Sulhamstead Abbots & Bannister w Ufton Nervet in the Deanery of BRADFIELD Religion of those in your parish



In 2021





Your parish population in 2021 was

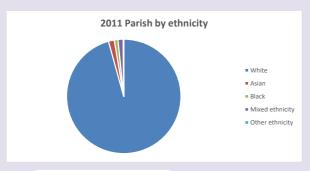
47.4% said they are Christian. That is

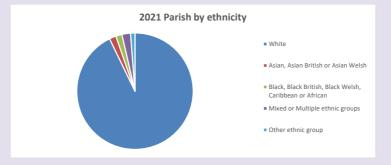
1050 people. In your parish your average weekly attendance is

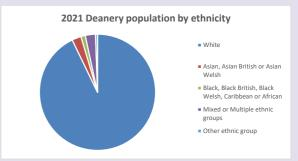
2215

47

#### Ethnicity of those in your parish







# Thoughts to ponder:

What has surprised you in these tables and charts?

Does your congregation(s) reflect the age and ethnic mix of your parish?

Where are those who have identified as Christians who do not attend your church(es)? Do you have other Christian denomination churches in your parish?

How might this influence your mission plans?

This dashboard contains figures as submitted by churches currently in the parish Attendance statistics: taken from annual Statistics for Mission returns.

Average weekly attendance: attendance at Sunday and midweek church services & fresh

expressions in October;