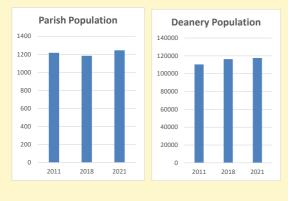
Census Dashboard for the parish of Waltham St Lawrence in the Deanery of Maidenhead and Windsor

Population of parish and deanery 2011, 2018 and 2021

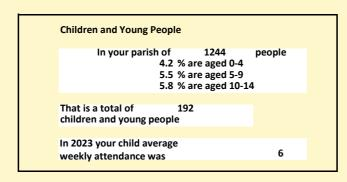
Parish Deanery 2011 1,216 110456 2018 1,183 116327 2021 1244 117,603

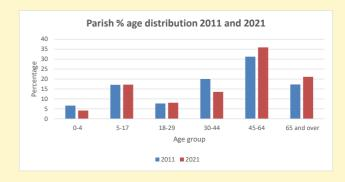


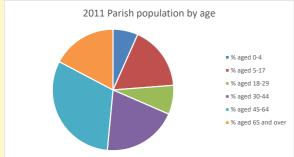
Parish population, Census and deprivation summary


Deprivation Rank 2021 8,886

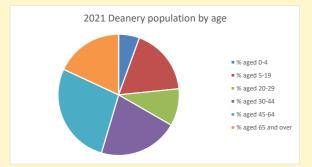
(1=most deprived parish in the Church of England, 12,307=least deprived)











Parish code: 270387

Number of churches in parish (2022): I

For more detailed census & deprivation info: see http://arcg.is/1RaS4CS

https://www.churchofengland.org/researchandstats and http://www2.cuf.org.uk/poverty-england/poverty-map

Produced by Diocese of Oxford April 2024



Census data: taken from the 2011 and 2021 national Census and the 2018 population update. Deprivation statistics: IMD taken from the English Indices of Deprivation, published

by the Ministry of Housing, Communities & Local Government, Sept 2019.

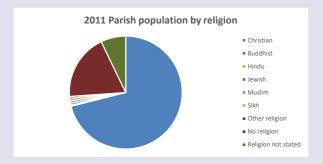
The above statistics have been mapped onto parish boundaries so are approximations.

For more information, see:

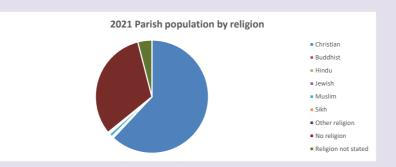
https://www.churchofengland.org/researchandstats

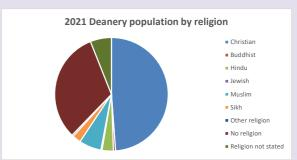
Waltham St Lawrence in the Deanery of Maidenhead and Windsor

Religion of those in your parish



In 2021





Your parish population in 2021 was

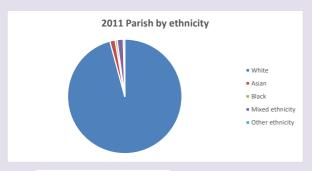
62.0% said they are Christian. That is

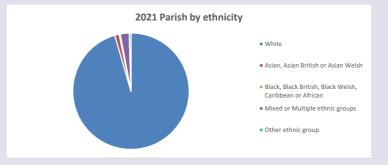
771 people. In your parish your average weekly attendance is

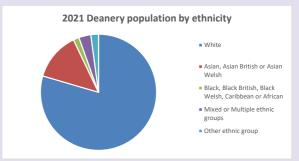
1244

56

Ethnicity of those in your parish







Thoughts to ponder:

What has surprised you in these tables and charts?

Does your congregation(s) reflect the age and ethnic mix of your parish?

Where are those who have identified as Christians who do not attend your church(es)? Do you have other Christian denomination churches in your parish?

How might this influence your mission plans?

This dashboard contains figures as submitted by churches currently in the parish Attendance statistics: taken from annual Statistics for Mission returns.

Average weekly attendance: attendance at Sunday and midweek church services & fresh

expressions in October;