Census Dashboard for the parish of Penn in the Deanery of AMERSHAM

Population of parish and deanery 2011, 2018 and 2021

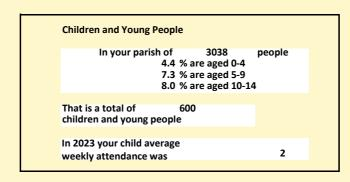
Parish Deanery 2011 2,805 110456 2018 2,970 116327 2021 3038 117,603

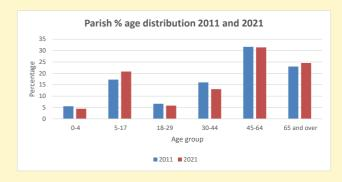
Parish Population Deanery Population 3500 140000 3000 120000 2500 100000 2000 80000 1500 60000 1000 40000 500 20000 2018 2011 2018 2011

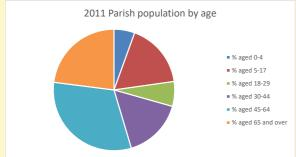
Parish population, Census and deprivation summary

Deprivation Rank 2021 12,212

(1=most deprived parish in the Church of England, 12,307=least deprived)





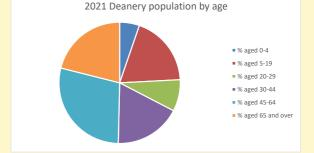






2021 Parish population by age

NB different age groups: 5-17 in 2011, 5-19 in 2021



Parish code: 270589

Number of churches in parish (2022): I

For more detailed census & deprivation info: see http://arcg.is/1RaS4CS

https://www.churchofengland.org/researchandstats and http://www2.cuf.org.uk/poverty-england/poverty-map

Produced by Diocese of Oxford April 2024

Census data: taken from the 2011 and 2021 national Census and the 2018 population update. Deprivation statistics: IMD taken from the English Indices of Deprivation, published

by the Ministry of Housing, Communities & Local Government, Sept 2019.

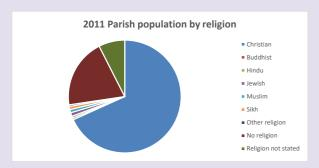
The above statistics have been mapped onto parish boundaries so are approximations.

For more information, see:

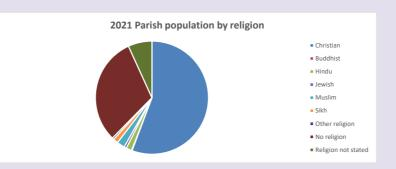
https://www.churchofengland.org/researchandstats

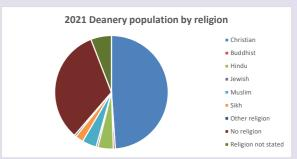
• % aged 65 and over

Religion of those in your parish



In 2021





Your parish population in 2021 was

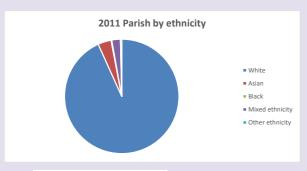
55.7% said they are Christian. That is

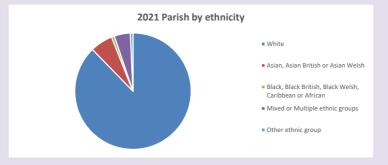
1693 people. In your parish your average weekly attendance is

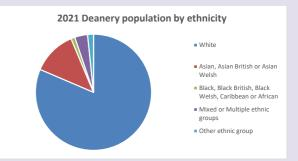
3038

38

Ethnicity of those in your parish







Thoughts to ponder:

What has surprised you in these tables and charts?

Does your congregation(s) reflect the age and ethnic mix of your parish?

Where are those who have identified as Christians who do not attend your church(es)? Do you have other Christian denomination churches in your parish?

How might this influence your mission plans?

This dashboard contains figures as submitted by churches currently in the parish Attendance statistics: taken from annual Statistics for Mission returns.

Average weekly attendance: attendance at Sunday and midweek church services & fresh expressions in October:

expressions in October;