Census Dashboard for the parish of Marsh Gibbon in the Deanery of CLAYDON

Population of parish and deanery 2011, 2018 and 2021

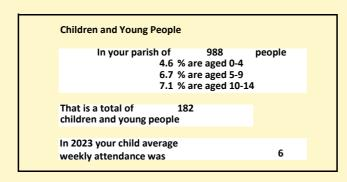
	Parisii	Deanery
2011	969	110456
2018	1,028	116327
2021	988	117,603

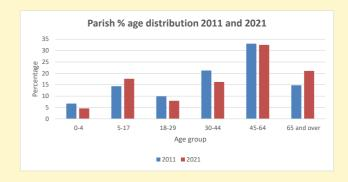


Parish population, Census and deprivation summary

Deprivation Rank 2021 8,488

(1=most deprived parish in the Church of England, 12,307=least deprived)







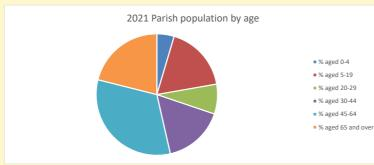
Parish code: 270693

For more detailed census & deprivation info: see http://arcg.is/1RaS4CS

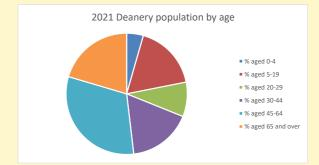
https://www.churchofengland.org/researchandstats and http://www2.cuf.org.uk/poverty-england/poverty-map

Produced by Diocese of Oxford April 2024

Number of churches in parish (2022): I



NB different age groups: 5-17 in 2011, 5-19 in 2021



Census data: taken from the 2011 and 2021 national Census and the 2018 population update. Deprivation statistics: IMD taken from the English Indices of Deprivation, published

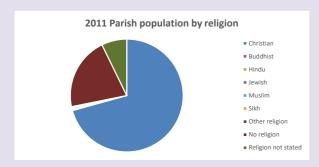
by the Ministry of Housing, Communities & Local Government, Sept 2019.

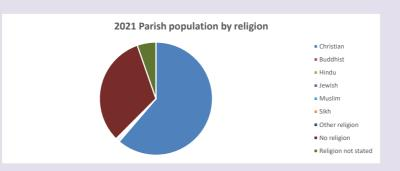
The above statistics have been mapped onto parish boundaries so are approximations.

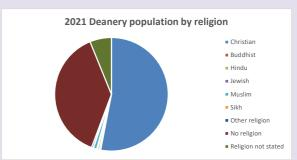
For more information, see:

https://www.churchofengland.org/researchandstats

Religion of those in your parish







Your parish population in 2021 was

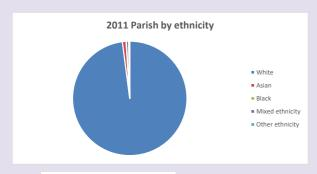
In 2021 61.3% said they are Christian. That is

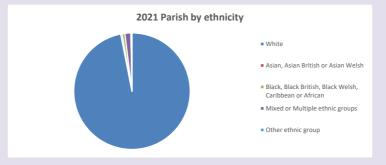
605 people. In your parish your average weekly attendance is

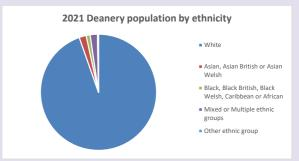
988

23

Ethnicity of those in your parish







Thoughts to ponder:

What has surprised you in these tables and charts?

Does your congregation(s) reflect the age and ethnic mix of your parish?

Where are those who have identified as Christians who do not attend your church(es)? Do you have other Christian denomination churches in your parish?

How might this influence your mission plans?

This dashboard contains figures as submitted by churches currently in the parish $% \left(1\right) =\left(1\right) \left(1\right)$

Attendance statistics: taken from annual Statistics for Mission returns.

Average weekly attendance: attendance at Sunday and midweek church services & fresh

expressions in October;