Census Dashboard for the parish of Long Wittenham w Little Wittenham in the Deanery of ASTON & CUDDESDON

 Population of parish and deanery

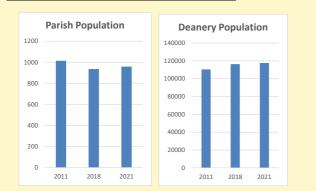
 2011, 2018 and 2021

 Parish Deanery

 2011
 1,014
 110456

 2018
 936
 116327

 2021
 959
 117,603



	Deprivation Rank		
	2021	8,363	
(1=most deprived parish in the Church of England, 12,307=least deprived)			

Parish population, Census and deprivation summary

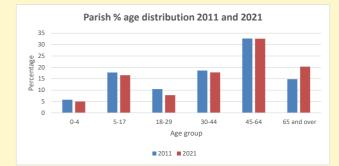
 Children and Young People

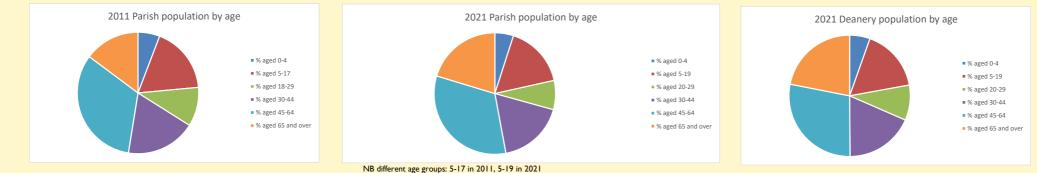
 In your parish of
 959
 people

 5.0 % are aged 0-4
 4.8 % are aged 5-9
 6.0 % are aged 10-14

 That is a total of
 151
 151

 children and young people
 In 2023 your child average
 0



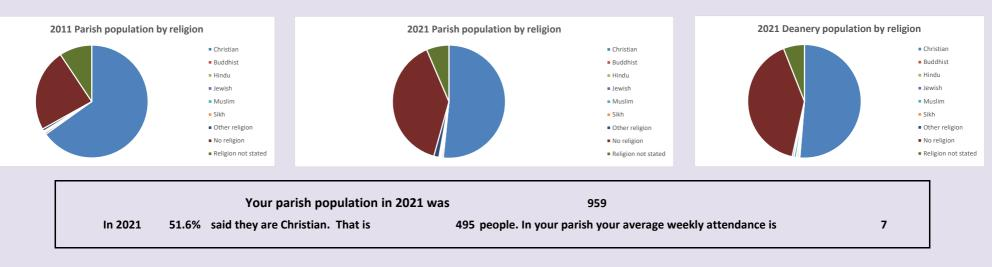


Parish code: 270320

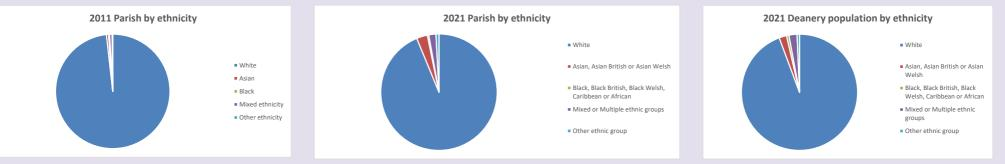
Number of churches in parish (2022): 2

For more detailed census & deprivation info: see http://arcg.is/1RaS4CS https://www.churchofengland.org/researchandstats and http://www2.cuf.org.uk/poverty-england/poverty-map 235 Produced by Diocese of Oxford April 2024 Census data: taken from the 2011 and 2021 national Census and the 2018 population update. Deprivation statistics: IMD taken from the English Indices of Deprivation, published by the Ministry of Housing, Communities & Local Government, Sept 2019. The above statistics have been mapped onto parish boundaries so are approximations. For more information, see: https://www.churchofengland.org/researchandstats

Long Wittenham w Little Wittenham in the Deanery of ASTON & CUDDESDON Religion of those in your parish



Ethnicity of those in your parish



Thoughts to ponder:

What has surprised you in these tables and charts?

Does your congregation(s) reflect the age and ethnic mix of your parish?

Where are those who have identified as Christians who do not attend your church(es)? Do you have other Christian denomination churches in your parish?

How might this influence your mission plans?

This dashboard contains figures as submitted by churches currently in the parish

Attendance statistics: taken from annual Statistics for Mission returns.

Average weekly attendance: attendance at Sunday and midweek church services & fresh

expressions in October;

Every effort has been made to ensure that data are reliable. We would be pleased to be notified of any significant errors or omissions by email to parishreturns@oxford.anglican.org