Census Dashboard for the parish of Wigginton in the Deanery of CHIPPING NORTON

Population of parish and deanery 2011, 2018 and 2021

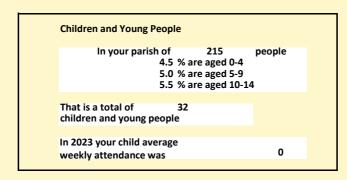
	Parish	Deanery
2011	204	110456
2018	177	116327
2021	215	117,603

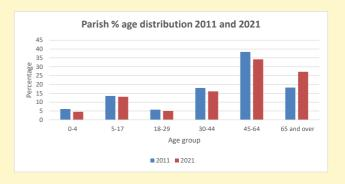
Parish Population Deanery Population 250 140000 120000 100000 150 80000 60000 100 40000 50 20000 2011 2018 2021 2011 2018

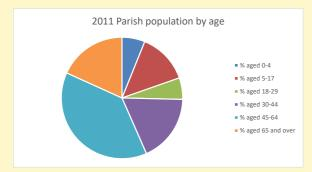
Parish population, Census and deprivation summary

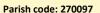
Deprivation Rank 2021 8,804

(1=most deprived parish in the Church of England, 12,307=least deprived)







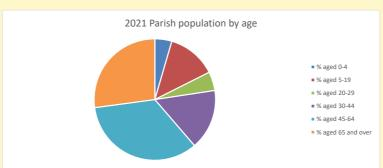


Number of churches in parish (2022): I

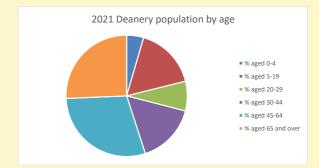
For more detailed census & deprivation info: see http://arcg.is/1RaS4CS https://www.churchofengland.org/researchandstats

and http://www2.cuf.org.uk/poverty-england/poverty-map

Produced by Diocese of Oxford April 2024



NB different age groups: 5-17 in 2011, 5-19 in 2021



Census data: taken from the 2011 and 2021 national Census and the 2018 population update.

Deprivation statistics: IMD taken from the English Indices of Deprivation, published

by the Ministry of Housing, Communities & Local Government, Sept 2019.

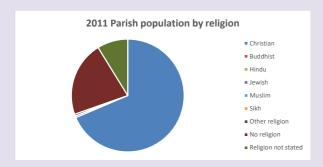
The above statistics have been mapped onto parish boundaries so are approximations.

For more information, see:

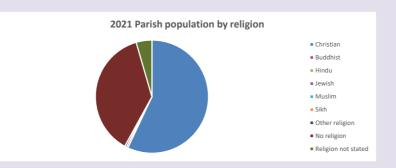
https://www.churchofengland.org/researchandstats

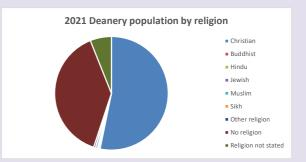
Wigginton in the Deanery of CHIPPING NORTON

Religion of those in your parish



In 2021





Your parish population in 2021 was

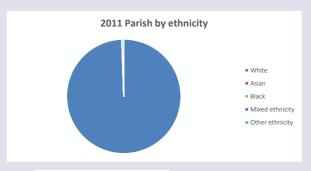
57.0% said they are Christian. That is

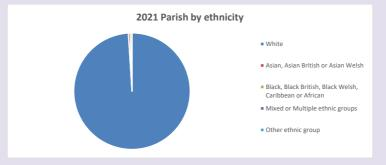
123 people. In your parish your average weekly attendance is

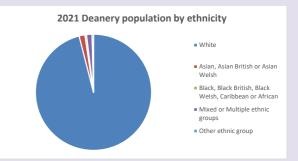
215

7

Ethnicity of those in your parish







Thoughts to ponder:

What has surprised you in these tables and charts?

Does your congregation(s) reflect the age and ethnic mix of your parish?

Where are those who have identified as Christians who do not attend your church(es)? Do you have other Christian denomination churches in your parish?

How might this influence your mission plans?

This dashboard contains figures as submitted by churches currently in the parish Attendance statistics: taken from annual Statistics for Mission returns.

Average weekly attendance: attendance at Sunday and midweek church services & fresh

expressions in October;